

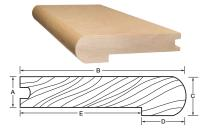


For 3/4" board thickness

TruBalance 3/4"

Classic 3/4"

STAIR NOSINGS



Round Stair Nosing

Dimensions		
Α	3/4"	19 mm
В	4-1/4"	108 mm
С	1-1/16"	27 mm
D	1"	25 mm
E	3-1/4"	83 mm

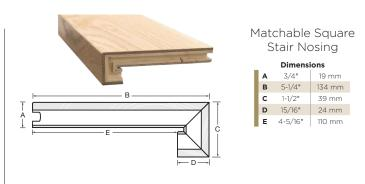




Square Stair Nosing

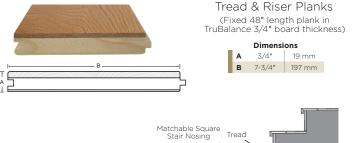
Dimensions		
Α	3/4"	19 mm
В	4-1/4"	108 mm
С	1-1/16"	27 mm
D	1"	25 mm
Е	3-1/4"	83 mm

STAIR COMPONENTS



Round Reducer

Dimensions			
A 3/4" 19 mm			
В	2-1/4"	57 mm	
С	1/8"	3 mm	



Please verify building code requirements in your area.

For 9/16" board thickness

TruBalance Lite 9/16"



Matchable Square Stair Nosing

Dimensions			
	Α	9/16"	14 mm
ш	В	4-1/2"	114 mm
	С	1-1/2"	39 mm
ш	D	15/16"	24 mm
	E	3-9/16"	90 mm



Round Reducer

Dimensions			
	Α	9/16"	14 mm
	В	1-1/2"	38 mm
	С	1/8"	3 mm





For 7/16" board thickness

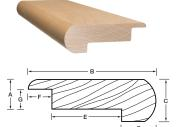
Lock 7/16"



Round Stair Nosing

(Glued Installation)

Dimensions		
Α	7/16"	11 mm
В	3-1/4"	83 mm
С	1"	25 mm
D	7/8"	22 mm
Е	2-3/8"	60 mm



Round Stair Nosing

(Floated Installation)

Dimensions		
Α	3/4"	19 mm
В	3-1/4"	83 mm
С	1-1/16"	27 mm
D	7/8"	22 mm
Е	1-3/4"	45 mm
F	5/8"	16 mm
G	1/2"	13 mm



Round Reducer (Glued Installation)

Dimensions			
Α	7/16"	11 mm	
В	1-1/2"	38 mm	
С	1/8"	3 mm	

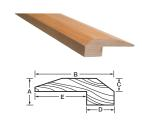


Round Reducer (Floated Installation)

Dimensions		
Α	3/4"	19 mm
В	2"	51 mm
c	1/2"	13 mm
D	1-3/8"	35 mm
Е	5/8"	16 mm

For 3/4", 9/16" and 7/16" Board thickness

TruBalance 3/4" Classic 3/4" TruBalance Lite 9/16" Lock 7/16"



Threshold

Dimensions		
Α	3/4"	19 mm
В	2-1/8"	54 mm
С	3/8"	10 mm
D	3/4"	19 mm
E	1-3/8"	35 mm



T Molding

Dimensions		
A 9/16" 15 m		15 mm
В	1-13/16"	44 mm
С	3/16"	5 mm
D	3/8"	10 mm



Quarter Round

Dimensions			
	Α	5/8"	16 mm
	В	5/8"	16 mm



For 3/4" and 9/16" Board thickness

TruBalance 3/4" TruBalance Lite 9/16" Classic 3/4"

WOOD MOUNT



Wood Flush Mount Vents*

(For 3/4" board thickness)

Dimensions				
	Α	3/4"	19 mm	
- 1	ВхС	4" × 10"	102 mm x 204 mm	
- 1	DxE	6-3/4" x 13"	171 mm x 330 mm	



Α	9/16"	14 mm
 ВхС	4" × 10"	102 mm x 204 mm
DxE	6-3/4" x 13"	171 mm x 330 mm

